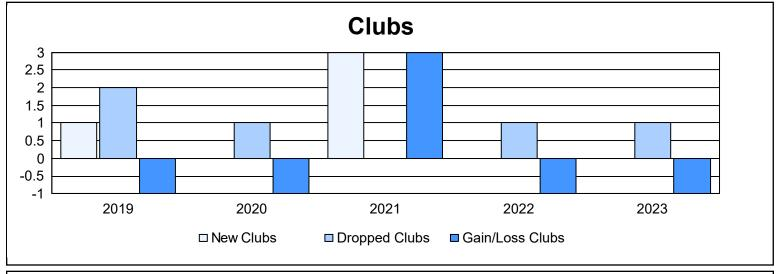
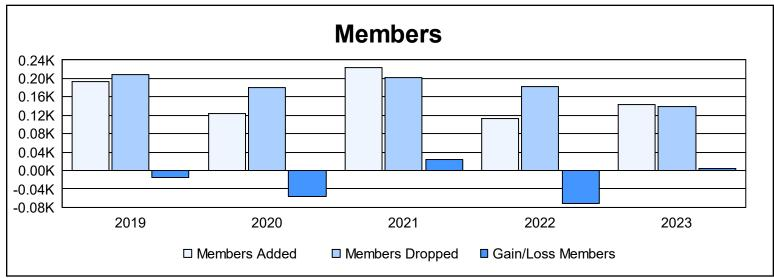
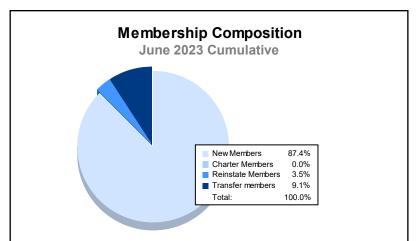
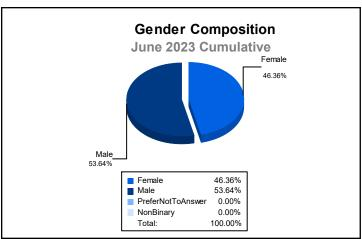
District 201N3 As of June 2023 Cumulative

Year	New Clubs	Dropped Clubs	Gain/ Loss Clubs	New Members	Charter Members	Reinstate Members	Transfer Members	Total Member Added	Total Members Dropped	Gain/ Loss Members
2018-2019	1	2	-1	139	24	5	25	193	208	-15
2019-2020	0	1	-1	97	0	6	20	123	180	-57
2020-2021	3	0	3	129	71	10	14	224	201	23
2021-2022	0	1	-1	88	4	7	13	112	183	-71
2022-2023	0	1	-1	125	0	5	13	143	138	5
Average	1	1	0	116	20	7	17	159	182	-23









MBR0065 Page 2 of 2 5/10/2024 0:26:48PM